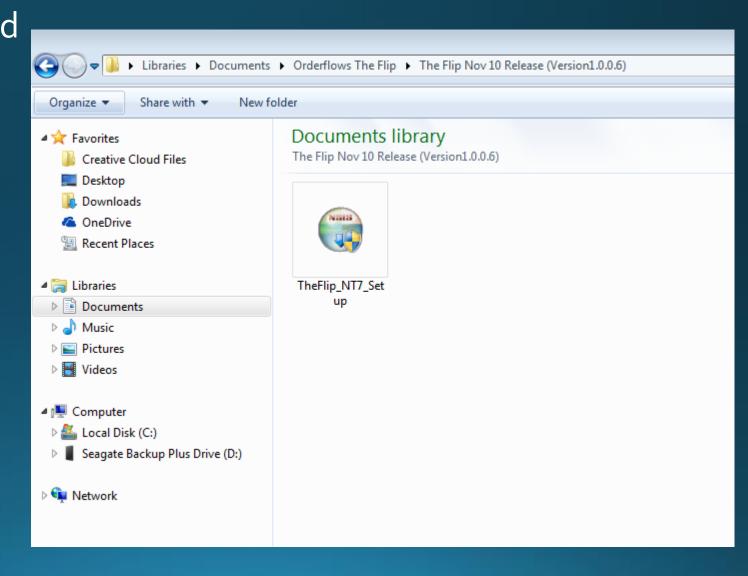
Orderflows Inner Circle Weekly Webinar #15

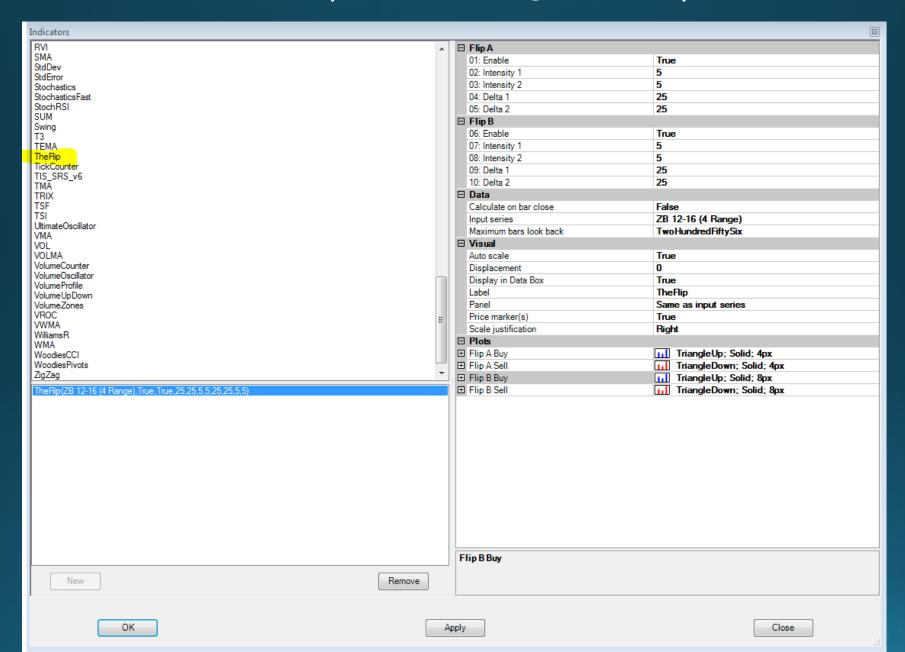
THE FLIP

Part 2 – The Flip

This is the Flip Part 2. Finally it is available for download in the members area.

After downloading it to your hard drive, make sure NinjaTrader is closed, and click on the file you downloaded. The file will self Install on NT7.





Highly Liquid markets: ES, FGBL, FESX, ZN, ZF

Medium liquid markets: CL, ZB

Low liquidity markets: YM, FDAX, NQ, 6E

My preferred settings

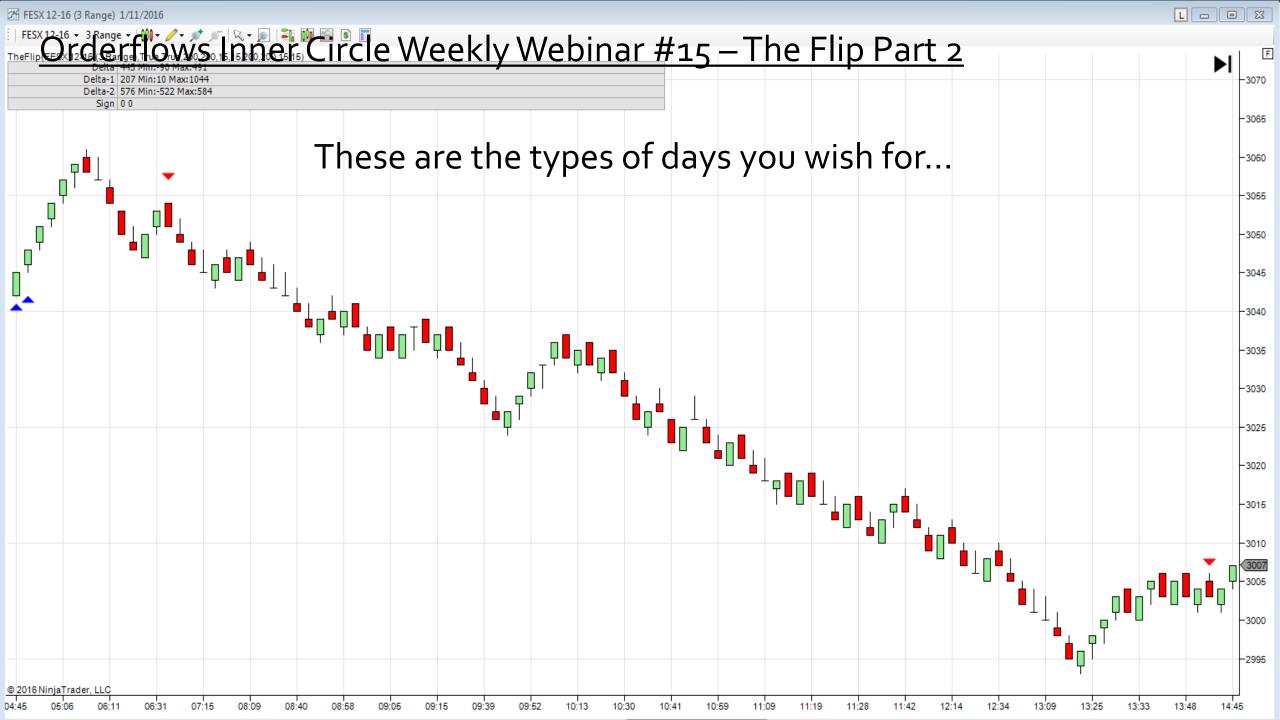
Highly liquid: 15 and 100 <u>or</u> 15 and 200

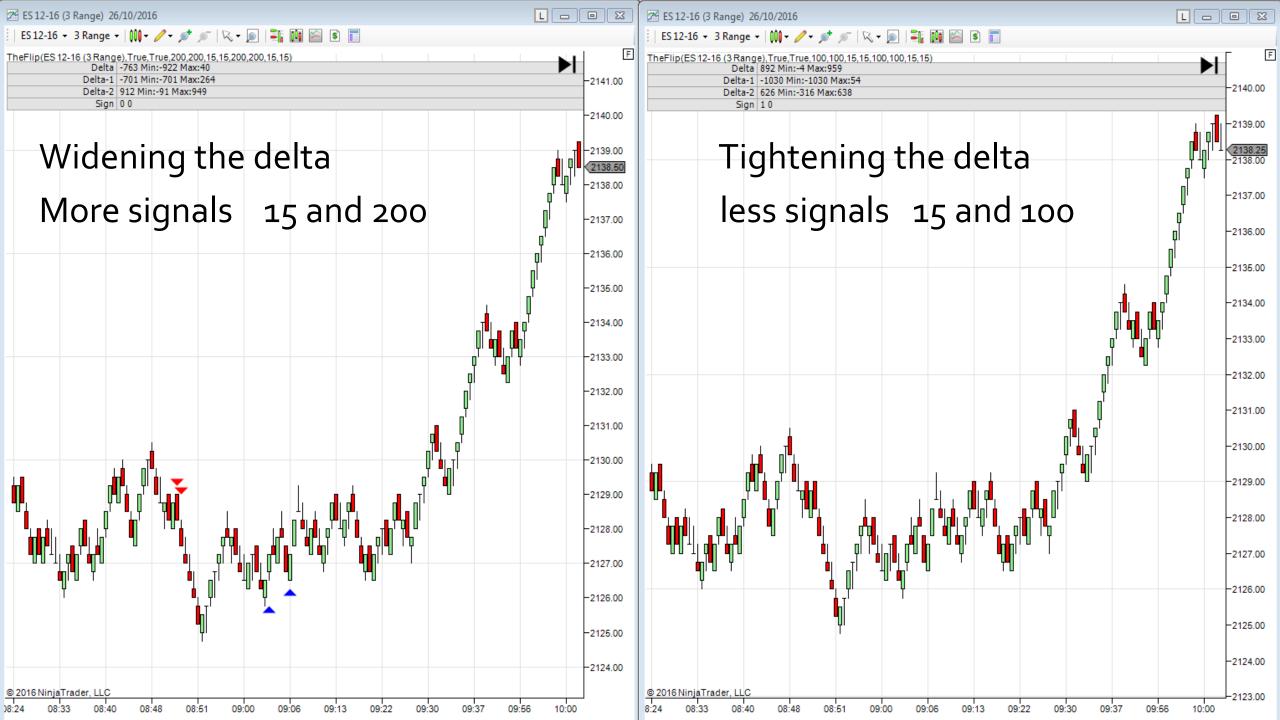
Medium liquidity: 15 and 50 or 15 and 75

Low liquidity: 5 and 15

1 and 15

Since it is delta related it is advisable to trade during the most active times of the day – meaning trade during the day session, not the evening sessions when volume drops off.





Some examples of various settings

CL Futures 1 Minute Setting 5, 15

Lesser volume generally tighter settings





CL Futures 987 Tick Chart Settings 15, 50

On charts with more volume and bigger delta I can expand the settings a bit to take in more trades.

ZB 4 Range Chart Settings 15, 250

ES 3 Range Setting 15, 200



Highly Liquid markets: ES, FGBL, FESX, ZN, ZF

Medium liquid markets: CL, ZB

Low liquidity markets: YM, FDAX, NQ

My preferred settings

Highly liquid: 15 and 100 <u>or</u> 15 and 200

Medium liquidity: 15 and 50 or 15 and 75

Low liquidity: 5 and 15

Thank You!